

INSTRUCTIONS

Using VolunteerLocal to sign up to volunteer at the 2024 IOWA STATE FAIR

FIRST-TIME VOLUNTEERS

Start with pages 2 and 3, then go to page 4

RETURNING VOLUNTEERS

Start on page 4 and continue

ALL VOLUNTEERS

How to sign up online to volunteer at the 2024 Fair

IMPORTANT NOTE: You may sign up yourself and one, two or three additional people at one time as long as everyone is working the EXACT same shifts and locations. To sign up multiple people to work the same shift(s), you need ALL of their contact information to ensure that (1) everyone's information is accurate, and (2) each individual is able to receive timely email updates from the Blue Ribbon Foundation.

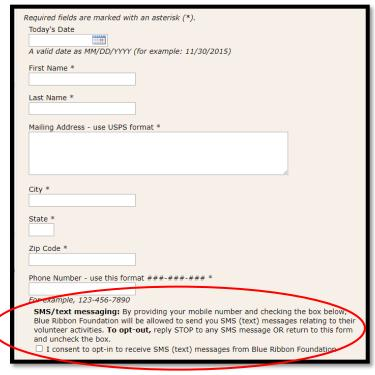
TWO WAYS TO GET TO THE SIGN UP PORTAL:

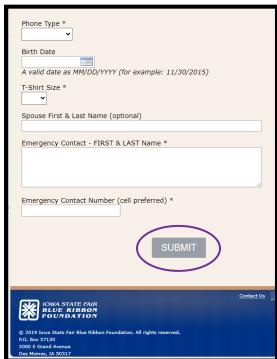
- 1) Go to www.BlueRibbonFoundation.org, select Events from the top menu and then click on Volunteer located on the left side of the drop down menu. Click the CLICK HERE TO SIGN UP link.
- 2) Open the May issue of **THE BUZZ** volunteer-focused eNewsletter, then scan or click on the **QR code** imbedded in the article about Fair volunteering.

FIRST TIME VOLUNTEERS – REGISTER HERE

Start by entering your email address and filling in the registration form (two boxes below).







Please consider allowing us to use our text communication system by clicking the **consent box circled in red**, above left. Alerts will be kept to a minimum and will pertain to Fair volunteering information only.

Click the **SUBMIT** button when complete. Any field with an *asterisk is required.

Once you have completed your registration form, you will receive the notification shown below asking you to view the confirmation message in your email in box.



The email shown below will land in your in box. This confirms you are registered in the VolunteerLocal system.



Click the <u>SELECT YOUR FAIR SHIFTS</u> where you will receive access to the page showing all available dates, jobs and shifts. It's time to decide when it works for you to volunteer for us.

Only click **Open Your Profile** if you need to change the information you submitted when you registered.

Go to the next page: SIGN UP FOR FAIR SHIFTS – all volunteers use the following steps

RETURNING VOLUNTEERS – START HERE

If you volunteered in 2023, we have saved the information you filled in on the registration form.

Please start your sign-up process by filling in your **first name** and **email** in the boxes depicted below (need to use the same information submitted in 2023).



If the information matches what you used to sign up in 2023, you will immediately see the sign-up page showing all the **jobs**, **dates** and **shifts** that remain available (shown at the bottom of this page). If you don't see the sign-up page, try your nickname and/or a different email you may have used last year.

SIGN UP FOR FAIR SHIFTS – all volunteers use the following steps

- 1) Scroll down the page to find each job that interests you then decide which date(s) and shift(s) work best for you. This page is alpha sorted by job but you can also **sort by date**.
- 2) Each shift has a view description box that you can click to read additional information on each job.
- 3) On the far right of each shift, you will be able to see how many spots are available.
- 4) To sign up for a volunteer shift, place a check mark in the box for each shift you want to fill.
- 5) If this is your only shift you are signing up for then either scroll down manually or to save time you can click on **Click here to scroll down** to complete the sign-up process. If you want to sign up for more shifts, keep scrolling manually and clicking the **shift boxes** until all your shifts are checked.





- 6) Next, if others are joining you for the **EXACT SAME SHIFTS CHECKED IN THIS SUBMISSION**, you can sign them up now. **Click Add**. You will need to have your fellow volunteers' contact information and will be required to fill in all the fields with an *asterisk to complete this entire registration.
- 7) Repeat this process for each person you are signing up for the **EXACT SAME SHIFT(S)**.
- 8) When all volunteers are signed up, it's time to finish the submission. You must read through the **Waiver** at the bottom of the page. To confirm you have read the waiver, **check the box** and type your full name in the **(sign here)** area of the box. Then click the SUBMIT button at the bottom.




9) The sign-up process is successful if you receive **BOTH** of the following:

FIRST: A Thank you confirmation message on your PC or mobile device screen right after completing the sign-up process. If you don't see this message then something went wrong.



SECOND: A confirmation email lands in your In Box – **SEE NEXT PAGE – TOP IMAGE**.

This email also confirms your volunteer shifts. Print it and save it.



What if my address, T-shirt size or other personal information have changed since the 2023 Fair?

VolunteerLocal will give you numerous opportunities to review and update your profile (address, phone number, emergency contact person, etc).

Look for any of these links: Volunteer Profile Link or Open Your Profile (above) or REVIEW YOUR PROFILE (page 4) or Your Profile or Profile link (first name) (below).





Finally, if you signed up other volunteers with you, they will receive their own confirmation email at the address that you provided. They will be asked to access their profile and make sure all the information is correct.

IMPORTANT: This email will confirm the shifts you signed up. SEE NEXT PAGE - TOP IMAGE

Your fellow volunteers will receive a second email asking them to read, review and sign the waiver.

SEE NEXT PAGE - BOTTOM IMAGE





Congratulations!

You have successfully signed up to volunteer for the Blue Ribbon Foundation at the 2024 Iowa State Fair.

Questions? Contact Meg Courter 515-262-3111, ext. 370 meg@blueribbonfoundation.org

THANK YOU!